JTA-1

Roof Hoods-Exhaust

Long throw length
Connection duct as an added feature

epd NEPD-5874-5152





TROX Auranor AS

Auranorvegen 6 NO-2770 Jaren Telephone +47 61 31 35 00

E-mail: office-no@troxgroup.com www.trox.no/en



APPLICATION

JTA-1 is a circular exhaust hood for high air discharge. JTA-1 can be shipped either with a mounting ring to be mounted on a spiral duct, or with a retangular foot plate for mounting on the roof.

** DESIGN

JTA-1 consists of an exhaust cone and a damper, and is shipped either with a mounting ring or a foot plate. The self-closing dampers inhibits water ingress. An insulated connection duct that is adjusted to the footplate can be supplied as an added feature. The connection duct has an impermeable bottom plate that allows to connect any duct size. Sizing of the footplate and connection duct can be customized upon request. Dimensions Ø800, Ø1000 and Ø1250 are prepared for cording via Ø12mm mounting holes at the top of the cone. Ø800 has 3 holes, Ø1000 has 4 holes and Ø1250 has 5 holes.

MATERIALS AND SURFACES

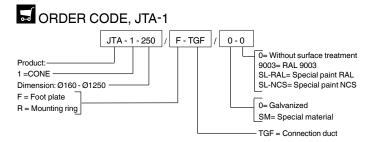
SIZING DIAGRAM

JTA-1 is produced in galvanized steel with a damper made out of aluminium. The product can be manufactured in other materials or coated upon request. The connection duct is manufactured in galvanised steel and insulated with mineral wool and glass fibre paper. As special materials, stainless steel, acid-resistant steel, or Magnelis can be provided.

QUICK SELECTION

	JTA-1 [m³/h]								
Туре	50Pa	75Pa	100Pa						
160	537	658	760						
200	809	991	1145						
250	1315	1610	1859						
315	2065	2529	2920						
400	3307	4050	4677						
500	5196	6364	7348						
630	8259	10115	11680						
800	13500	16534	19092						
1000	20785	25456	29394						
1250	33190	40517	46708						

Table 1: The table displays air flow rates in m³/h



Example: JTA-1-250 / F-TGF / 0-0 Explanation:

JTA-1 Cone Ø250, with foot plate and related connection duct.

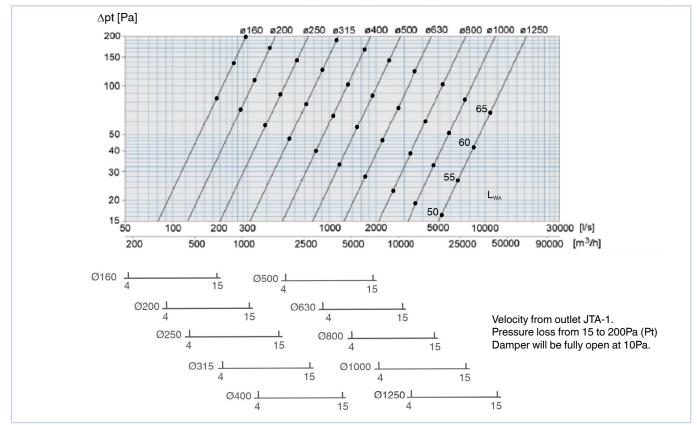


Diagram 1



LIMENSIONS AND WEIGHTS, JTA-1

							Weight					
								Foot plate	Mounting ring	Cone	Connection duct	
JTA-1								[Kg]	[Kg]	[Kg]	[Kg]	
DIM	А	В	С	Е	F	G	Н	I				
160	128	210	166	50	460	90	290	65	3,4	0,6	1,1	26
200	160	250	206	50	500	90	360	65	3,8	0,7	1,7	29
250	200	300	256	50	550	90	450	65	4,7	1,2	2,5	35
315	252	365	321	70	615	90	570	65	6,1	1,5	3,9	40
400	320	450	406	70	700	90	720	65	7,3	1,9	6,2	44
500	400	550	506	70	800	90	900	65	9,1	2,6	9,5	56
630	504	680	636	70	930	153	1135	132	13,7	5,8	15,1	67
800	640	850	806	70	1100	153	1440	132	19,5	9,3	34,5	82
1000	800	1050	1006	70	1300	153	1800	132	25,4	12,2	53,6	98
1250	1000	1300	1256	70	1550	153	1900	132	36,8	16,2	70,6	119

Table 2

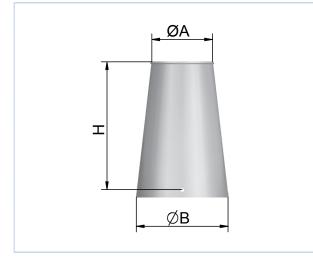
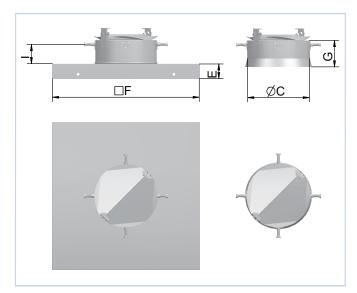


Figure 1: JTA-1 Cone



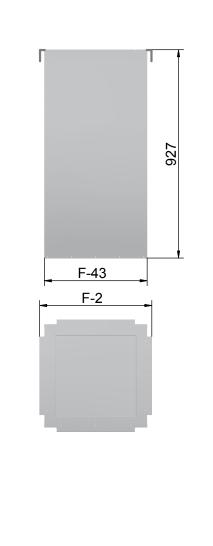



Figure 3: Connection duct





Mounting instructions for JTA-1 with mounting ring is shown in figure 4. Figure 5 displays mounting of JTA-1 with foot plate.

IMPORTANT: In places exposed to strong winds, JTA-1 will have to be guyed to the roof.



Figure 4: Installation (1)

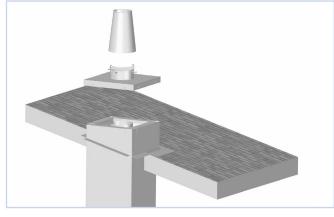


Figure 5: Installation (2)

JTA-1 is developed and manufactured by:





Enquiries regarding product declaration can be directed to our sales team, or information can be found on our website: www.trox.no

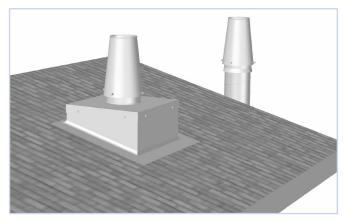


Figure 6: Installation(3)

The company reserves the right to make amendments without prior notice.

Head office: TROX Auranor AS, Auranorvegen 6, NO-2770 Jaren Telephone: +47 61 31 35 00 www.trox.no